

Wyoming State Report

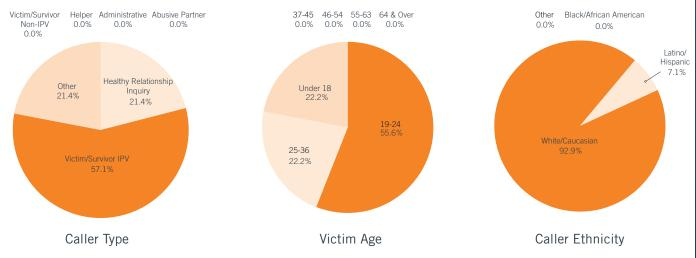
Based on loveisrespect contacts documented January-June 2018

In 2018, loveisrespect documented* **14 contacts** from Wyoming. The state ranks 27th in terms of contact volume. loveisrespect provides crisis intervention, safety planning, referrals and DV and healthy relationship education for these contacts.

*Contacts documented refers to the calls, online chats and texts where a location was self-disclosed by the caller, chatter or texter.

6	Phone	7
	Chat	7
	Text	0
	Total	14

Who is contacting loveisrespect from Wyoming?



Caller Type Definitions:

Victim/Survivor IPV (Intimate Partner Violence) – a victim or survivor of abuse from his/her partner or spouse

Victim/Survivor Non-IPV – a victim or survivor of abuse by anyone else: parent, sibling, caregiver, etc.

Helper – a caller reaching out to help another including: family/friend, service provider, law enforcement, medical/health, religious leader/program or teacher Healthy Relationship Inquiry – anyone with questions about healthy relationships, where no abuse is present

Administrative – someone seeking basic information, rather than advocacy Abusive Partner – a caller who identifies as abusive or who an Advocate believes to be an abusive partner

Other – any caller about whom an Advocate is able to gather info, but who does not fit into an above category; this includes off-target callers, non-DV (domestic violence) calls, hang-ups, prank calls and feedback

Top 10 Cities in Contact Volume

1. Laramie	40.0%
2. Cheyenne	30.0%
3. Jackson	10.0%
4. Fort Laramie	10.0%
5. Gillette	10.0%
6.	
7.	
8.	
9.	
10.	
Total:	100.0%

The National Domestic Violence Hotline is a 501c3 organization that relies on generous contributions from the public, government and corporations to continue operation. Ioveisrespect is a project of the National Domestic Violence Hotline.

What are victims experiencing?

100% Emotional/Verbal Abuse

degradation, threats, insults, humiliation, isolation, etc.

71%
Physical Abuse
hitting, biting, choking, etc.

43%

Sexual Abuse

rape, exploitation, coercion, etc.

0%

Economic/Financial Abuse

control finances, ruin credit, etc.

0%

Digital Abuse

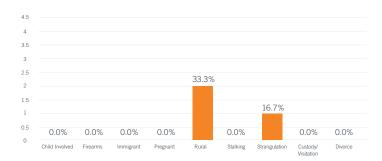
steal passwords, constant texts, etc.



This publication was made possible by Grant Number 90EV0426 from the Administration on Children, Youth and Families, Family and Youth Services Bureau, U.S. Department of Health

and Human Services. Its contents are solely the responsibility of the authors and do not necessarily represent the official views of the U.S. Department of Health and Human Services.

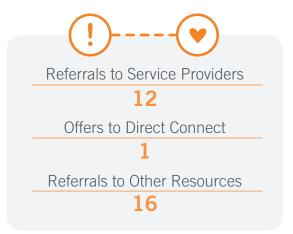
Most Commonly Disclosed Special Factors in Victims' Experiences



What do victims need?

Commonly Requested Hotline Services:

DV Shelter	0	0.0%
Legal Advocacy	0	0.0%
Individual Professional Counseling	2	25.0%
DV Support Groups	1	12.5%
Legal Representation	0	0.0%
Protective/Restraining Order		0.0%



Most-Referred Resources

GoodTherapy.org
Cyber Civil Rights Initiative (End Revenge Porn)
Rape, Abuse, and Incest National Network (RAINN)

This report reflects only data that was self-disclosed by the contact and does not necessarily represent every contact from the state.